
##### For more details click on a graph or zoom out using Ctrl - #####



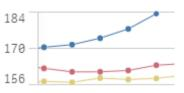
to



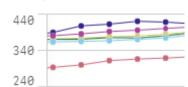




Average A/C/Z-R3: €/10... Average A/C/Z-R3: Ref. ...



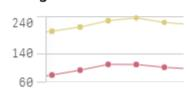
Average EU Bovine Carc...



Unit: €/100Kg - Sources: MSs notifications (Regulation (EC) 2017/1165 and 2017/1184)

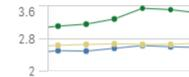
Category	Q	Price week 2021-	
· · · · · · · · · · · · · · · · · · ·		004	
Male Calves Beef Type (€/head)		210.4	
Young Store Cattle (€/Kg)		2.7	
Yearling Male Store Cattle (€/Kg)		3.3	

Average EU Male Calves ...



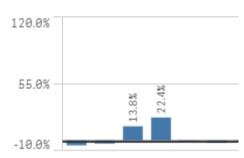
Average Prices of Calves... Average Store Cattle Pri...



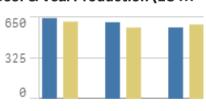


## Sources: MSs notifications (Regulation (EC) 2017/1165 and 2017/1184)

Category	Q	EU
Bull		-0.9%
Bullock		-5.3%
Heifer		-1.1%
Calve		-0.7%

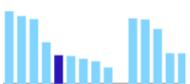


Beef & Veal Production (EU ...



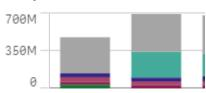
Main exporters of Beef - ...

\* Excluding live animals (0102), fats, preparations of several types

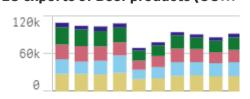


2020/2021 (up to month 7) - Source: Eurostat - Unit: Tonnes

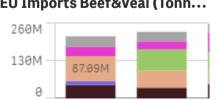




## EU exports of Beef products (CO... EU Imports Beef&Veal (Tonn...



## Source: EStat-Newcronos



## Main importers of Beef - ...

\* Excluding live animals (0102), fats, preparations of several types

